

30 Woodend Place

COWDENBEATH, FIFE, KY4 8ED



BEAUTIFUL THREE BEDROOM SEMI DETACHED BUNGALOW















30 Woodend Place is a unique 3-bed semi-detached home, well situated in Cowdenbeath. Internally the accommodation is in excellent decorative order and briefly comprises on the ground floor a hallway with wooden floors and stairs leading to the upper level. The lounge is situated to the front of the property with an attractive window flooding the room with natural lights.













The fully fitted modern kitchen is a pleasing design, with integrated appliances. There is ample room for a breakfast table and chairs and a door leading to the rear gardens.















The dining area provides a more relaxed space to eat and leads to the sun room, with patio doors leading to the rear gardens.











Also on this level, you will find the modern and fully tiled family bathroom. Bedroom three is located on the ground level and is double in size.





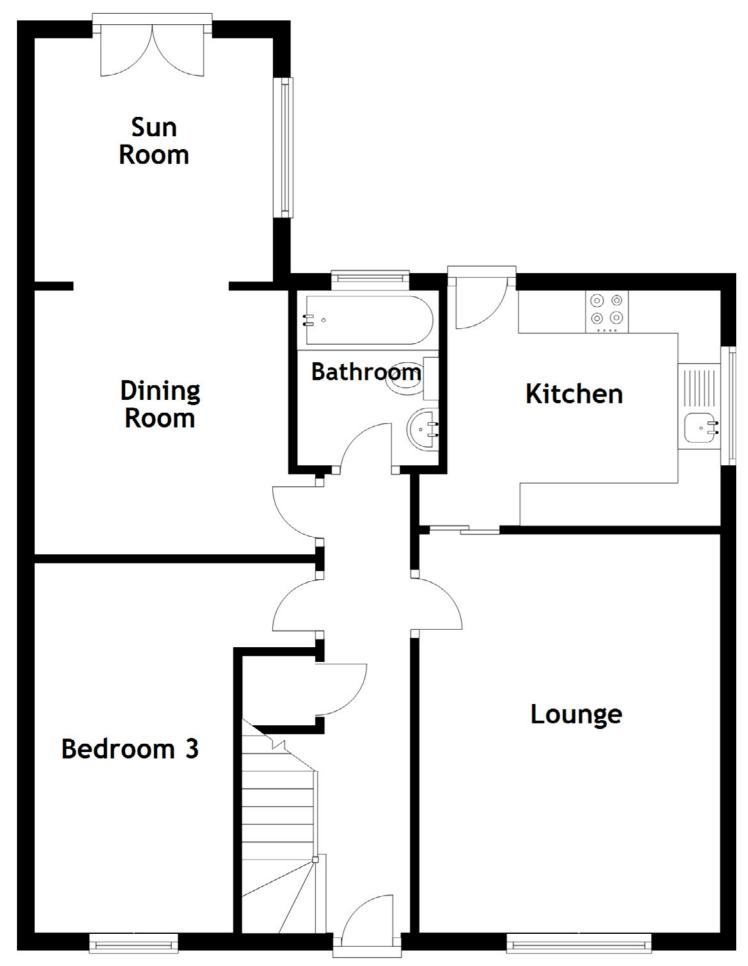






On the upper level there are two large bedrooms, all of which are double in size. The master bedroom offers a stylish en-suite shower room, which completes the accommodation on offer.

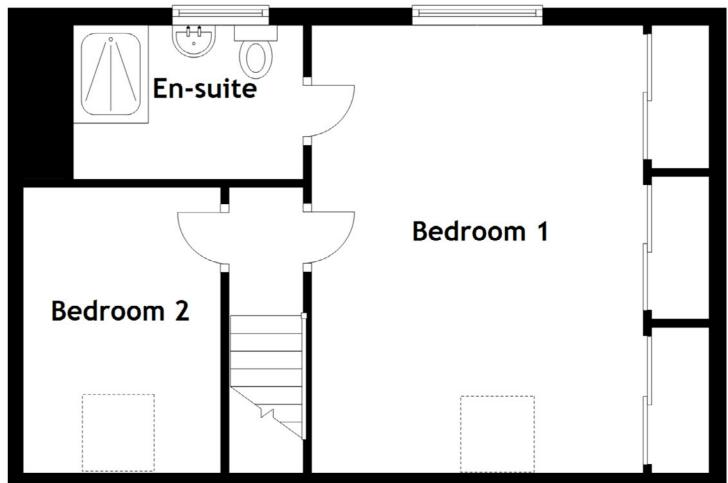
The property further benefits from gas central heating and double glazing.



Approximate Dimensions (Taken from the widest point)

Lounge 4.66m (15'3") x 3.52m (11'7") Dining Room 3.09m (10'2") x 2.97m (9'9") Kitchen 3.52m (11'7") x 2.75m (9') Sun Room 2.85m (9'4") x 2.79m (9'2") Bedroom 1 5.24m (17'2") x 3.87m (12'8") Bedroom 2 3.34m (11') x 2.31m (7'7") Bedroom 3 4.32m (14'2") x 3.28m (10'9") Bathroom 2.05m (6'9") x 1.66m (5'5") En-suite 2.68m (8'10") x 1.79m (5'11")

Gross internal floor area (m²): 101m² EPC Rating: D











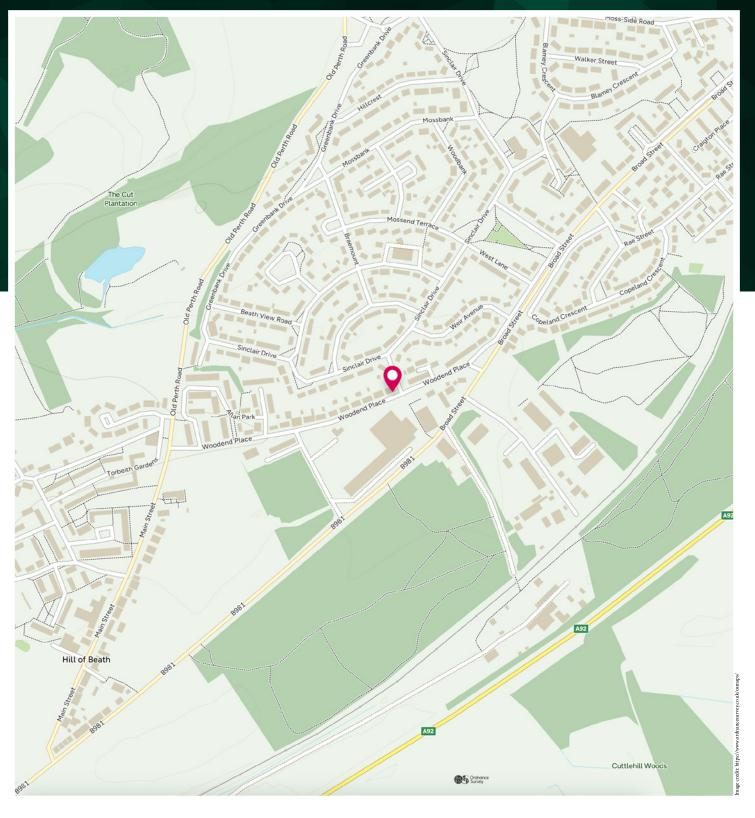


The rear gardens have been designed for easy maintenance consisting of patio and decking areas with a wooden fence providing a high degree of privacy and seclusion. A large garage is to the side of the property offering ample off-street parking. Viewing is highly recommended to appreciate the accommodation on offer.

There are three primary



schools in the town and Cowdenbeath is also served by one secondary school, Beath High School, where Ian Rankin, the author of the Inspector Rebus novels attended. Ian Rankin is just one of a number of notable people from the Town. The town offers a medical practice, library, and post office along with a good variety of shops. Cowdenbeath Leisure Centre is located next to Central Park in the centre of the town and has a swimming pool, gym, indoor sports facilities and three all-weather pitches for tennis or football. A small skatepark is situated outside the leisure centre. There are a number of playing fields situated around the town. The western perimeter of Cowdenbeath merges into the neighbouring village of Hill of Beath, and is bound by the natural landscape of the gentle slopes of the hill itself, and by Loch Fitty. The proximity of the M90 motorway to the south of Cowdenbeath, and to the east at a lesser extent also serves to define its lower boundary. The northern boundary of Cowdenbeath is characterised by a rural landscape, which merges into the Lochore Meadows Country Park, a very picturesque area that provides leisure and recreational outdoor amenities.





Solicitors & Estate Agents

Tel. 0131 524 9797 www.mcewanfraserlegal.co.uk info@mcewanfraserlegal.co.uk





Text and description JAY STEIN Area Sales Manager



Professional photography

MARK BRYCE

Photographer



Layout graphics and design
ALAN SUTHERLAND
Designer

Disclaimer: The copyright for all photographs, floorplans, graphics, written copy and images belongs to McEwan Fraser Legal and use by others or transfer to third parties is forbidden without our express consent in writing. Prospective purchasers are advised to have their interest noted through their solicitor as soon as possible in order that they may be informed in the event of an early closing date being set for the receipt of offers. These particulars do not form part of any offer and all statements and photographs contained herein are for illustrative purposes and are not guaranteed or warranted. Buyers must satisfy themselves for the accuracy and authenticity of the brochure and should always visit the property to satisfy themselves of the property's suitability and obtain in writing via their solicitor what's included with the property including any land. The dimensions provided may include, or exclude, recesses intrusions and fitted furniture. Any measurements provided are for guide purposes only and have been taken by electronic device at the widest point. Any reference to alterations to, or use of, any part of the property does not mean that any necessary planning, building regulations or other consent has been obtained. A buyer must find out by inspection or in other ways that all information is correct. None of the appliances/services stated or shown in this brochure have been tested by ourselves and none are warranted by our seller or MFL.