

# 107 Milligan Drive

EDINBURGH, EH16 4XD



Two-bedroom end-terraced house which occupies a prime position in a sought-after modern development at The Wisp





www.mcewanfraserlegal.co.uk



info@mcewanfraserlegal.co.uk



McEwan Fraser Legal is delighted to present this two-bedroom end-terraced house which occupies a prime position in a sought-after modern development at The Wisp. The property is presented to the market in excellent condition and would be an ideal first-time buy.

### THE LIVING ROOM









The ground floor accommodation is focused on the bright and well-proportioned living room which boasts contemporary décor and plenty of space for the new owner to create their ideal entertaining space.

### THE KITCHEN



A generous kitchen overlooks the rear garden and includes a full range of base and wall-mounted units arranged around free-standing appliances. The kitchen has plenty of prep and storage space and an integrated gas hob and electric oven. There is a ground-floor WC accessed from the kitchen.










Climbing the stairs, the front-facing master bedroom is particularly generous with ample floor space for freestanding furniture alongside an integrated wardrobe. The second bedroom is a further well-proportioned double bedroom with plenty of space for a full suite of bedroom furniture. The bathroom is partially tiled and includes a three-piece white suite with a shower over the bath.



# BEDROOM 1





# BEDROOM 2





#### EXTERNALS

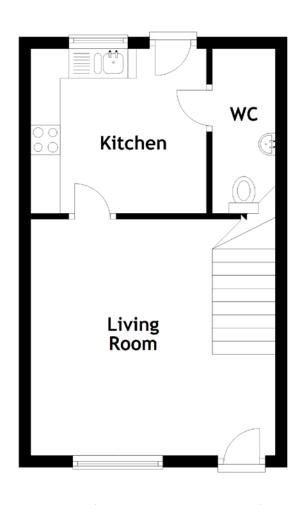


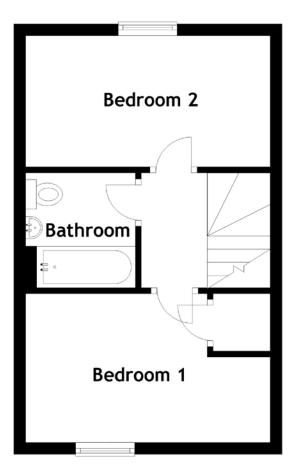


In addition, the property has a generous rear garden with a patio and artificial lawn, double glazing, and modern gas central heating which creates a warm and cost-effective home yearround.

This is an ideal starter home in a good area and viewing is highly recommended.

#### FLOOR PLAN, DIMENSIONS & MAP

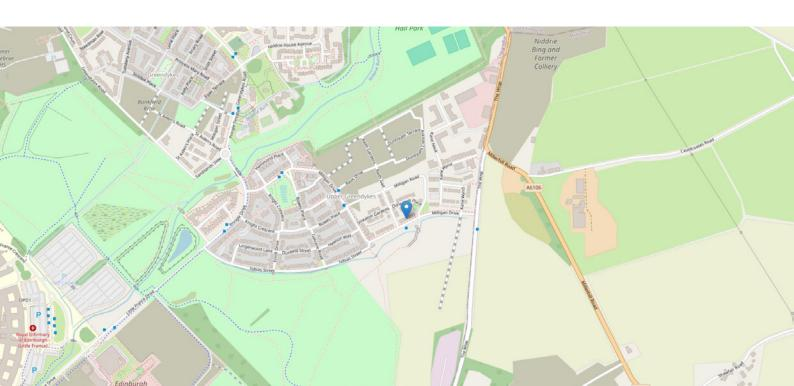




Approximate Dimensions (Taken from the widest point)


Living Room 4.15m (13'7") x 4.00m (13'1") Kitchen 2.98m (9'9") x 2.79m (9'2") WC 2.79m (9'2") x 1.07m (3'6")  $\begin{array}{lll} \text{Bedroom 1} & 4.15\text{m } (13'7") \times 2.52\text{m } (8'3") \\ \text{Bedroom 2} & 4.15\text{m } (13'7") \times 2.22\text{m } (7'3") \\ \text{Bathroom} & 1.95\text{m } (6'5") \times 1.86\text{m } (6'1") \end{array}$ 

Gross internal floor area (m<sup>2</sup>): 57m<sup>2</sup> | EPC Rating: B



### THE LOCATION

The Wisp lies approximately five miles to the south-east of Edinburgh city centre, inside the city bypass, and is well placed for the Royal Infirmary of Edinburgh and Edinburgh Sick Kids Hospital. The major retail centres at Fort Kinnard, Cameron Toll, and Straiton are easily accessible. Dalkeith Country Park and a choice of golf courses are within easy reach.







An efficient public transport network operates in the vicinity, to surrounding areas and also into the city centre. The nearby A7 allows speedy access to Edinburgh and the City Bypass, which provides links to other main motorway networks and Edinburgh International Airport. Shawfair Railway Station sits on the Borders line and is only a short journey away.









Tel. 0131 524 9797 www.mcewanfraserlegal.co.uk info@mcewanfraserlegal.co.uk







MICHAEL MCMULLAN
Area Sales Manager



Layout graphics and design
ALLY CLARK
Designer

Disclaimer: The copyright for all photographs, floorplans, graphics, written copy and images belongs to McEwan Fraser Legal and use by others or transfer to third parties is forbidden without our express consent in writing. Prospective purchasers are advised to have their interest noted through their solicitor as soon as possible in order that they may be informed in the event of an early closing date being set for the receipt of offers. These particulars do not form part of any offer and all statements and photographs contained herein are for illustrative purposes and are not guaranteed or warranted. Buyers must satisfy themselves for the accuracy and authenticity of the brochure and should always visit the property to satisfy themselves of the property's suitability and obtain in writing via their solicitor what's included with the property including any land. The dimensions provided may include, or exclude, recesses intrusions and fitted furniture. Any measurements provided are for guide purposes only and have been taken by electronic device at the widest point. Any reference to alterations to, or use of, any part of the property does not mean that any necessary planning, building regulations or other consent has been obtained. A buyer must find out by inspection or in other ways that all information is correct. None of the appliances/services stated or shown in this brochure have been tested by ourselves and none are warranted by our seller or MFL.