

Flat 2 114 Shakespeare Ave

CLYDEBANK, G81 3EY



Spacious two-bedroom mid-terraced property Ideal for first-time buyers or small families





www.mcewanfraserlegal.co.uk



info@mcewanfraserlegal.co.uk



Jonny Clifford with McEwan Fraser Legal is delighted to present this incredibly spacious, two-bedroom mid-terraced villa, providing attractively priced family accommodation within easy reach of primary and secondary schooling, mainline rail services, Dalmuir Park and Clydebank Town Centre.


THE LOUNGE





Accessing the home via the ground floor, the entrance door opens to a welcoming vestibule which has the benefit of a deep inbuilt cupboard with under-stair storage. The main hallway provides access to the main apartments and the spacious lounge, which is positioned to the front, it has ample room for a range of furniture and overlooks the paved garden.


THE KITCHEN



At the rear, the well-appointed kitchen has a range of floor and wall-mounted units with a striking work surface and a gas hob that has been newly fitted. A door from the kitchen accesses a decking area which overlooks the rear garden, which offers a peaceful outdoor space, perfect for entertaining or relaxing.









The upper floor provides a naturally bright open landing which leads to each room. Both rooms are incredibly well-proportioned with integrated storage options. There are very few newer build properties that offer this amount of space, it really has to be seen to be believed. Finally, a luxurious bathroom completes the accommodation on the second floor, with new wet walling and contemporary fittings. The property has gas central heating (combi boiler) and double glazing, keeping it energy efficient in the colder months.




BEDROOM 1





BEDROOM 2





The enclosed front garden is mainly paved with a pathway leading to the front door. At the rear, the fully enclosed south-facing garden provides a level, family-friendly lawn with a raised timber deck terrace.

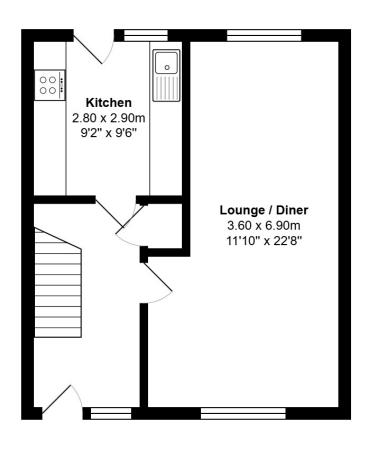
Early Viewing is advised for a property that ticks a lot of boxes.

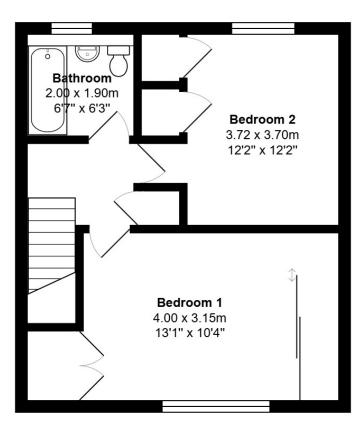






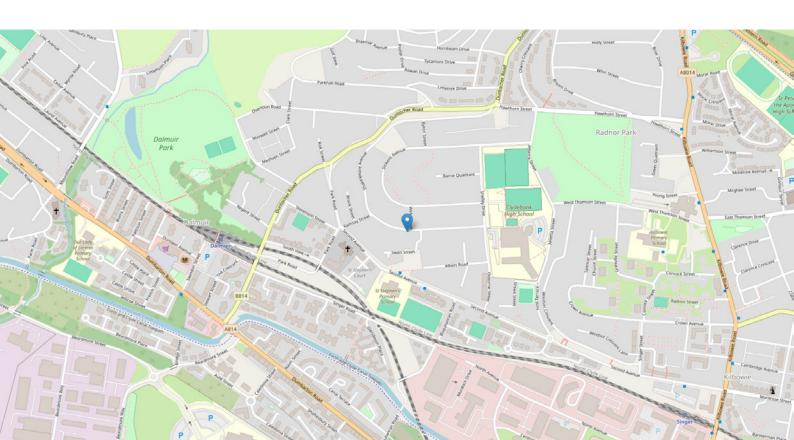
FLOOR PLAN, DIMENSIONS & MAP





Approximate Dimensions (Taken from the widest point)

Gross internal floor area (m²): 78m² EPC Rating: C



THE LOCATION

Shakespeare Avenue in Clydebank is a great place to live and commute from. Via the M8 motorway, the transport links are excellent, throughout Central Scotland and in particular to Greenock, Paisley and Glasgow Airport which is a mere 8 minutes away via the nearby Erskine Bridge.







A few minute's drive away via the A82 takes you directly to Loch Lomond within 15 minutes and the gateway route to the Highlands. A short walk to Dalmuir Park Railway Station provides a major rail junction with direct links to Glasgow, Edinburgh, Loch Lomond and beyond.

An excellent range of amenities is within easy reach including two primary schools. For relaxation, the tranquil Dalmuir Park, the scenic Forth and Clyde Canal cycle path and the renowned Dalmuir Golf Course are all within a few minutes walk, making it a very popular place to call home.









Tel. 0141 404 5474 www.mcewanfraserlegal.co.uk info@mcewanfraserlegal.co.uk







JONNY CLIFFORD

Surveyor



Layout graphics and design
ALLY CLARK
Designer

Disclaimer: The copyright for all photographs, floorplans, graphics, written copy and images belongs to McEwan Fraser Legal and use by others or transfer to third parties is forbidden without our express consent in writing. Prospective purchasers are advised to have their interest noted through their solicitor as soon as possible in order that they may be informed in the event of an early closing date being set for the receipt of offers. These particulars do not form part of any offer and all statements and photographs contained herein are for illustrative purposes and are not guaranteed or warranted. Buyers must satisfy themselves for the accuracy and authenticity of the brochure and should always visit the property to satisfy themselves of the property's suitability and obtain in writing via their solicitor what's included with the property including any land. The dimensions provided may include, or exclude, recesses intrusions and fitted furniture. Any measurements provided are for guide purposes only and have been taken by electronic device at the widest point. Any reference to alterations to, or use of, any part of the property does not mean that any necessary planning, building regulations or other consent has been obtained. A buyer must find out by inspection or in other ways that all information is correct. None of the appliances/services stated or shown in this brochure have been tested by ourselves and none are warranted by our seller or MFL.