







### Moss-Side

KING EDWARD, BANFF, ABERDEENSHIRE, AB45 3PS

























#### MOSS-SIDE

"Moss-Side" is a two/three bedroom detached traditional white-walled country cottage situated in an elevated tranquil location with views over the rolling countryside. The current owners during their tenure have carried out a meticulous bare brick renovation, extending, modernizing and upgrading throughout with no expense spared. The use of skilled professional trades personnel with quality materials, fixtures and fittings being evident throughout the property. Further benefitting from fresh neutral decor, double glazed windows with oil-fired heating throughout. This truly is a stunning cottage that must be viewed to fully appreciate the high standard of accommodation, the location and size, you will not be disappointed.

Access through the front porch which in turn leads to the hallway and all further accommodation, immaculate country kitchen with quality units and contrasting worktops is open plan to the dining area, an open arch leads to the family room where a multi-fuel fire has been installed. Reception room two/bedroom three is accessed from the main family area and allows access to the side garden through patio doors. A centrally located four-piece family bathroom with separate shower cubical is a recent addition, the master bedroom has large fitted wardrobes, with a second guest bedroom having views of the rear garden, a rear hallway gives access to the garden and a second three-piece shower room.

A gravelled driveway leads to the front of this spacious cottage where you have parking for multiple vehicles, the property is surrounded by extensive garden grounds that are mostly laid to lawn with borders containing an abundance of shrubs, plants seasonal flowers with sporadic planting of mature trees. A fantastic recently constructed summer house with internal sauna, is superb for entertaining and alfresco dining, in addition, there is a large purposely build workshop with power and light with two additional sheds and carport completing the gardens.

"IDYLLIC SPACIOUS COTTAGE IN TRANQUIL COUNTRYSIDE LOCATION"














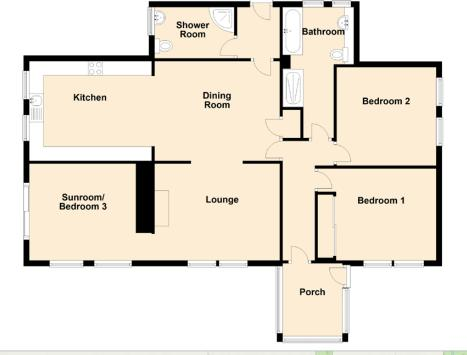
#### BEDROOMS/BATHROOM/SHOWER ROOM







## FLOOR PLAN, DIMENSIONS, LOCATION



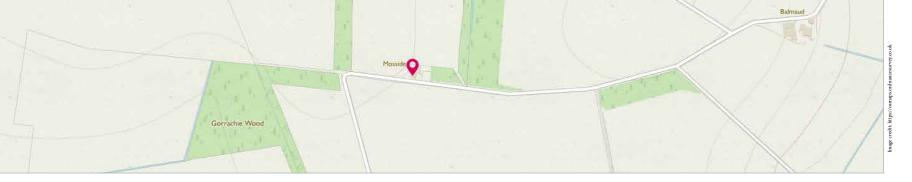
Approximate Dimensions (Taken from the widest point)

| Lounge<br>Kitchen  | 4.20m (13'9") x 3.80m (12'5")<br>4.30m (14'1") x 3.50m (11'6") |
|--------------------|--|
| Dining Room        | 4.40m (14'5") x 3.50m (11'6")                                  |
| Bedroom 1          | 4.10m (13'5") x 3.50m (11'6")                                  |
| Bedroom 2          | 3.50m (11'6") x 3.20m (10'6")                                  |
| Sunroom/ Bedroom 3 | 3.80m (12'6") x 3.40m (11'2")                                  |
| Shower Room        | 2.80m (9'2") x 1.80m (5'11")                                   |
| Bathroom           | 4.60m (15'1") x 2.50m (8'2")                                   |
| Porch              | 2.90m (9'6") x 2.10m (6'11")                                   |
|                    |  |

Gross internal floor area (m²): 119m² | EPC Rating: D

Extras (Included in the sale): All fitted floor coverings, blinds, curtains; light fittings are included in the sale.

Note: The summer house/office will be sold by separate negotiation.















# McEwan Fraser Legal

Solicitors & Estate Agents

Tel. 01224 472 441 www.mcewanfraserlegal.co.uk info@mcewanfraserlegal.co.uk



Disclaimer: The copyright for all photographs, floorplans, graphics, written copy and images belongs to McEwan Fraser Legal and use by others or transfer to third parties is forbidden without our express consent in writing. Prospective purchasers are advised to have their interest noted through their solicitor as soon as possible in order that they may be informed in the event of an early closing date being set for the receipt of offers. These particulars do not form part of any offer and all statements and photographs contained herein are for illustrative purposes and are not guaranteed or warranted. Buyers must satisfy themselves for the accuracy and authenticity of the brochure and should always visit the property to satisfy themselves of the property's suitability and obtain in writing via their solicitor what's included with the property including any land. The dimensions provided may include, or exclude, recesses intrusions and fitted furniture. Any measurements provided are for guide purposes only and have been taken by electronic device at the widest point. Any reference to alterations to, or use of, any part of the property does not mean that any necessary planning, building regulations or other consent has been obtained. A buyer must find out by inspection or in other ways that all information is correct. None of the appliances/services stated or shown in this brochure have been tested by ourselves and none are warranted by our seller or MFL.



Text and description
PETER REID
Surveyor



Professional photography SCOTT MARSHALL Photographer



Layout graphics and design

ABBEY TURPIE

Designer