

426 South Gyle Mains

SOUTH GYLE, EDINBURGH, EH12 9ET



Superb one-bedroom bungalow enjoys a quiet cul-de-sac setting, is very well-proportioned and offered to the market in good internal order





www.mcewanfraserlegal.co.uk



info@mcewanfraserlegal.co.uk



McEwan Fraser is delighted to present this superb one-bedroom bungalow to the market. The property enjoys a quiet cul-de-sac setting, is very well-proportioned and offered to the market in good internal order. The property has gas central heating, double glazing, a shed for additional storage and allocated parking.

THE LIVING ROOM









Internal accommodation is focused on a generous and naturally bright reception room that offers plenty of space for a variety of different furniture configurations and includes a dedicated area for a dining table. An incoming purchaser will have the flexibility to create their ideal entertaining space.

THE KITCHEN



reception room that offers plenty of space for a variety of different furniture configurations and includes a dedicated area for a dining table. An incoming purchaser will have the flexibility to create their ideal entertaining space. The kitchen is immediately adjacent to the lounge and comprises an extensive range of base and wall-mounted units that give a tremendous amount of prep and storage space. The kitchen units are arranged around a mixture of integrated and free-standing appliances.



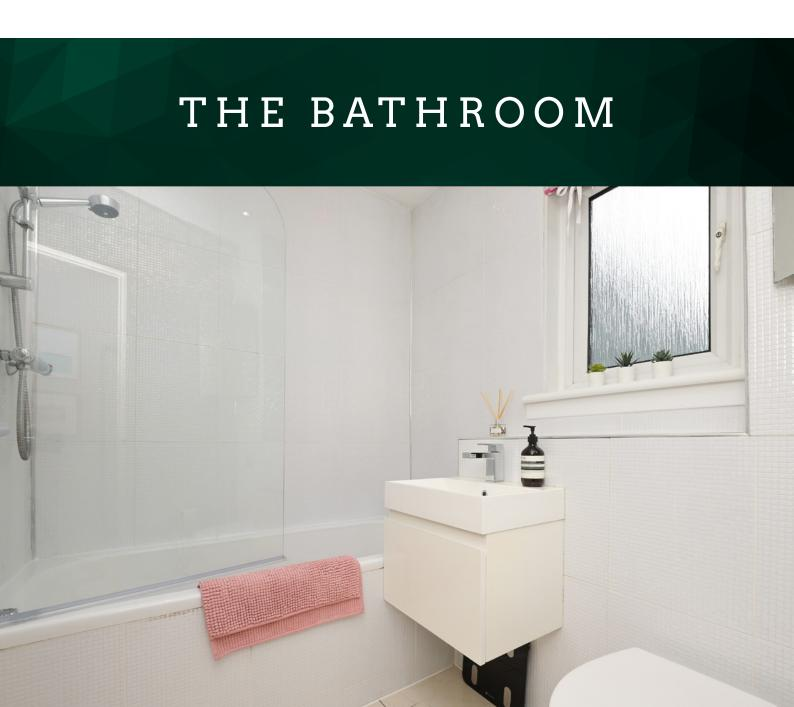








The double bedroom can happily accommodate a range of free-standing bedroom furniture and further benefits from a large integrated wardrobe. Internal accommodation is completed by a modern tiled bathroom that enjoys natural light and a three-piece white suite with a shower over the bath.



THE BEDROOM





EXTERNALS

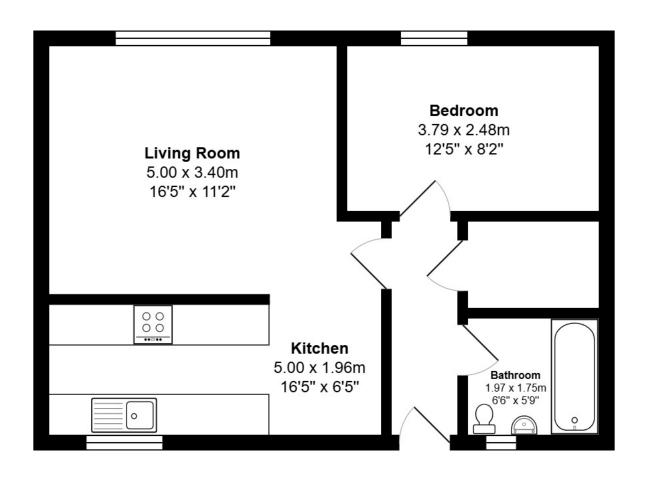






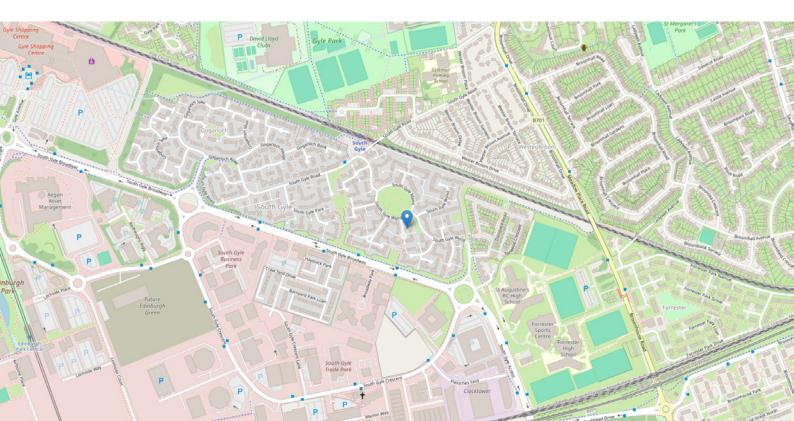


FLOOR PLAN, DIMENSIONS & MAP



Approximate Dimensions (Taken from the widest point)

Gross internal floor area (m²): 45m² | EPC Rating: C



THE LOCATION

The property forms part of an established residential development, situated in the popular South Gyle area of Edinburgh. Edinburgh Business Park and the Royal Bank Headquarters at Gogar are both easily accessible together with the Gyle Shopping Centre, which provides excellent day-to-day shopping facilities with many high-street shops and services.







Further amenities can be found in neighbouring Corstorphine, which offers a good selection of local shops, banks, beauty salons and restaurants. The property is also conveniently positioned to take advantage of the excellent commuter links nearby including the City of Edinburgh Bypass, M8/ M9 and the A8 linking Edinburgh International Airport. Frequent bus and tram services provide quick and easy access to the City Centre and the South Gyle railway station is only a short walk from the property, with links to Edinburgh's Waverly Station, Glasgow and beyond. Schooling is available within the vicinity from nursery to secondary level with Stevenson College, Napier and Heriot-Watt University all within easy reach.









Tel. 0131 524 9797 www.mcewanfraserlegal.co.uk info@mcewanfraserlegal.co.uk







MICHAEL MCMULLAN
Area Sales Manager



Layout graphics and design
ALLY CLARK
Designer

Disclaimer: The copyright for all photographs, floorplans, graphics, written copy and images belongs to McEwan Fraser Legal and use by others or transfer to third parties is forbidden without our express consent in writing. Prospective purchasers are advised to have their interest noted through their solicitor as soon as possible in order that they may be informed in the event of an early closing date being set for the receipt of offers. These particulars do not form part of any offer and all statements and photographs contained herein are for illustrative purposes and are not guaranteed or warranted. Buyers must satisfy themselves for the accuracy and authenticity of the brochure and should always visit the property to satisfy themselves of the property's suitability and obtain in writing via their solicitor what's included with the property including any land. The dimensions provided may include, or exclude, recesses intrusions and fitted furniture. Any measurements provided are for guide purposes only and have been taken by electronic device at the widest point. Any reference to alterations to, or use of, any part of the property does not mean that any necessary planning, building regulations or of other consent has been obtained. A buyer must find out by inspection or in other ways that all information is correct. None of the appliances/services stated or shown in this brochure have been tested by ourselves and none are warranted by our seller or MFL.