

36 Kelvin Way

KILSYTH, NORTH LANARKSHIRE, G65 9UL



THIS PROPERTY IS SUBJECT TO A BUYER'S PREMIUM



01698 537 177



www.mcewanfraserlegal.co.uk



info@mcewanfraserlegal.co.uk





McEwan Fraser Legal are delighted to present to the market this spacious four-bedroom first-floor flat in the popular location of Kelvin Way in Kilsyth. With an easily maintained side garden and private garden to the rear, these properties are popular whenever they come to the market. In need of some upgrading internally, the property offers a blank canvas for someone to come along and properly put their own stamp on it. The bright internal staircase leads to a long hallway from which all four bedrooms, the lounge and family bathroom are accessed. The lounge is bright and spacious and is of a size and dimension that would easily accommodate various furniture configurations. There is a feature fireplace and alcove storage either side of the chimney breast. The generous kitchen is fairly modern with bright work surface over plenty of base and wall-mounted units. There is a built-in double oven, hob, free-standing fridge-freezer, washing machine and dishwasher.

The family bathroom is both bright and spacious with a white suite and a shower over the bath with a quality glass screen. All 4 bedrooms are very generous in size, contributing to the popularity of these homes. The first bedroom has a generous built-in storage cupboard with an external window.














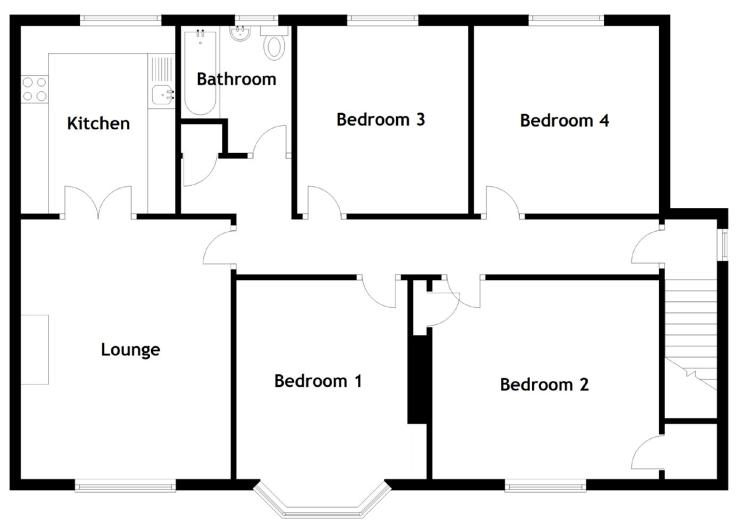












Approximate Dimensions

(Taken from the widest point)

Lounge 4.70m (15'5") x 3.80m (12'6") Bedroom 4 3.40m (11'2") x 3.35m (11')

Kitchen 3.40m (11'2") x 2.80m (9'2") Bathroom 2.30m (7'7") x 2.00m (6'7")

Bedroom 1 3.60m (11'10") x 3.10m (10'2")

Bedroom 2 4.10m (13'6") x 3.60m (11'10") Gross internal floor area (m²): 109m²

Bedroom 3 3.40m (11'2") x 3.10m (10'2") EPC Rating: C

This is a terrific opportunity for someone to upgrade a very spacious family accommodation at a popular location and would be ideally suited to a first-time buyer, growing family or even a canny Buy-to-Let investor looking for something that will easily rent quickly. Early viewing is highly recommended for this competitivelypriced property.





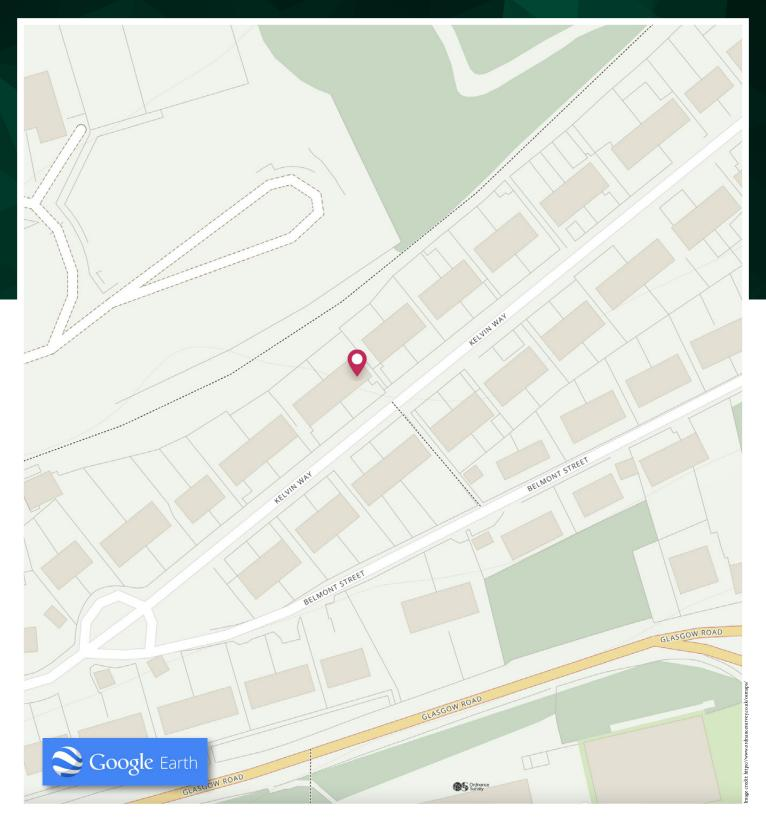








From earliest recorded times Kilsyth was on one of the main routes between Glasgow, Falkirk and Edinburgh and it is very close to the Roman Antonine Wall, the Forth and Clyde Canal and the main Glasgow-Edinburgh railway line. The nearest railway station is Croy, approximately two and a half miles away with journey times to Glasgow in under fifteen minutes and Edinburgh in just over half an hour. The main M80 motorway is also close by, allowing commuting to centres of business and commerce throughout East, West and Central Scotland and connection to the M73 and M74 motorways heading south. Both Edinburgh and Glasgow airports are easily accessible. The location of the property is a short walk from the main street and on a main bus route this home is ideally situated for all local amenities.





Solicitors & Estate Agents

Tel. 01698 537 177 www.mcewanfraserlegal.co.uk info@mcewanfraserlegal.co.uk







Text and description MARK WATSON Surveyor



Professional photography
CRAIG DEMPSTER
Photographer



Layout graphics and design **ALAN SUTHERLAND** Designer

Disclaimer: The copyright for all photographs, floorplans, graphics, written copy and images belongs to McEwan Fraser Legal and use by others or transfer to third parties is forbidden without our express consent in writing. Prospective purchasers are advised to have their interest noted through their solicitor as soon as possible in order that they may be informed in the event of an early closing date being set for the receipt of offers. These particulars do not form part of any offer and all statements and photographs contained herein are for illustrative purposes and are not guaranteed or warranted. Buyers must satisfy themselves of the accuracy and authenticity of the brochure and should always visit the property to satisfy themselves of the property's suitability and obtain in writing via their solicitor what's included with the property including any land. The dimensions provided may include, or exclude, recesses intusions and fitted furniture. Any measurements provided are for guide purposes only and have been taken by electronic device at the widest point. Any reference to alterations to, or use of, any part of the property does not mean that any necessary planning, building regulations or of other consent has been obtained. A buyer must find out by inspection or in other ways that all information is correct. None of the appliances/services stated or shown in this brochure have been tested by ourselves and none are warranted by our seller or MFL.