




20 Castlehill Crescent

KILMACOLM, INVERCLYDE, PA13 4HY

0141 404 5474



Kilmacolm

Kilmacolm village is one of the prettiest villages in Inverclyde and has a real sense of community and heart. The village has an excellent range of local stores, offering everyday provisions, and popular village restaurants and gift shops. The centre of the village is broadly level and within a very short stroll and has just been **voted as one of the best places to live in the UK by 'The Sunday Times**'.

The village has a thriving social community and there are clubs catering for golf, tennis, squash and bowling. Kilmacolm Golf Club is at the top of the village and offers a challenging 18 hole heath/parkland course, designed by the acclaimed course architect, James Braid. The village also has an excellent health and fitness centre at Birkmyre Park. The surrounding countryside is some of the most attractive in Inverclyde and, for the outdoor enthusiast, this is fine walking country. The Sustrans cycle track leads to many other parts of central Scotland.

The Knapps is famed for its brown trout angling and the River Gryffe has runs of salmon at the back end. Castle Semple Loch offers inland sailing and the Firth of Clyde has excellent chandlery and marina services at Inverkip, Largs and Ardrossan, as well as some of the UK's most scenic and enjoyable coastal sailing.

Kilmacolm has an excellent local primary school and the independent St Columba's, with its enviable record of academic achievement, richly deserving its sought-after label. Glasgow has further independent schooling.

The Braehead retail village is around 13 miles to the east and there one can find a tremendous range of high street multiples, together with M&S and Sainsbury's anchor stores. Braehead also has an IKEA furniture store. The city centre of Glasgow, at 17 miles east, has all the cultural, higher educational and leisure services normally associated with a major international centre.

The village has a regular bus service to Glasgow and there are mainline rail links at Langbank (4.5 miles) and Johnstone (7 miles). Glasgow Airport is only 10 miles and offers domestic and international flights. The A761 leads to the A737 and, subsequently, to the M8 motorway corridor, which provides fast motor car access to central Scotland and beyond.

20 Castlehill Crescent KILMACOLM, INVERCLYDE, PA13 4HY

We are delighted to offer for sale this **six/seven** bedroom, end-terraced villa, nestled in a quiet and childfriendly spot in Kilmacolm. It has been professionally extended to provide excellent family accommodation. contemporary atmosphere that is in demand from the 21st-century purchaser. The layout of the property is incredibly flexible and lends itself to live/work arrangements or multi-generation living.

In more detail, the property comprises; A welcoming reception hallway on the lower ground floor, with two storage cupboards and a handy shower-room. There are two bedrooms located on this level and either might suit those requiring live/work arrangements. This level would be perfect for a teenager or elderly relative requiring a level of independence.

Two further bedrooms can be found at the ground floor level. A useful utility cupboard is located off the hallway and is plumbed for a washing machine and dishwasher.

The staircase to the first floor gives access to the bright and spacious formal lounge/ diner, which is a perfect area for relaxing or entertaining and offers a range of furniture configurations. The walk-in, bay window simply invites outside in and offers views over the surrounding area. The kitchen has been fitted to tiered and fully enclosed with a welcoming patio. include a good range of contemporary, hi-gloss floor and wall mounted units, with a striking worktop, providing a fashionable and efficient workspace. It further benefits from an integrated DISCLAIMER: This property is being sold in its oven, hob and extractor hood, making this the ideal kitchen for an aspiring chef. There is also space for a dishwasher and an upright fridge freezer. A cloakroom/WC completes the

accommodation on this level.

Continuing upwards, on the second floor are two, well-proportioned bedrooms. One of these could easily be used as a family room or similar.

The master bedroom (on the third floor) features a bespoke mezzanine level, which has a variety of uses. Both levels have Velux windows to the front and rear, offering tremendous views into the distance. A bathroom, with separate shower cubicle, completes the impressive accommodation on this level. Access to the loft space is also gained from the mezzanine level.

Gas warm air heating and double glazing are included for added convenience and comfort.

Externally, there is a lawned front garden and a handy storage cupboard. The rear garden is There is ample off-street parking and the added bonus of a garage en-bloc.

present condition and no warranty will be given to any purchaser with regard to the existence or condition of the services or any heating or other system within the property.



















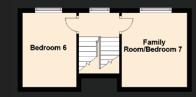


Specifications & Details FLOOR PLAN, DIMENSIONS & MAP

Ground Floor L2



Second Floor L4



Third Floor L5



Lower Ground Floor L1



First Floor L3



Mezzanine Level L6



Bedroom 2 4.00m (13'1") x 3.00m (9'10") Bedroom 3 3.20m (10'6") x 2.20m (7'3") Shower Room 2.40m (7'10") x 1.40m (4'7")

Bedroom 4 Bedroom 5

First Floor L3

Kitchen

WC

Lounge/Diner 5.20m (17'1") x 4.60m (15'1") 3.60m (11'10") x 2.10m (6'11") 2.10m (6'11") x 0.80m (2'7")

Second Floor L4

Bedroom 6 Family Room/Bedroom 7

Third Floor L5

Master Bedroom En-suite

4.80m (15'9") x 3.70m (12'2") 3.70m (12'2") x 2.30m (7'7")

3.30m (10'10") x 3.00m (9'10")

3.30m (10'10") x 2.40m (7'10")

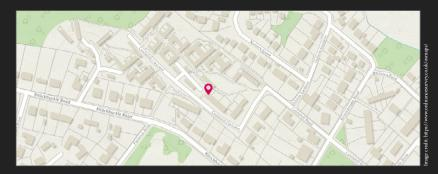
3.30m (10'10") x 2.40m (7'10")

3.30m (10'10") x 2.90m (9'6")

Mezzanine Level L6 Mezzanine

7.30m (23'11") x 3.70m (12'2")

Gross internal floor area (m²): 167m² | EPC Rating: D







Solicitors & Estate Agents

Tel. 0141 404 5474 www.mcewanfraserlegal.co.uk info@mcewanfraserlegal.co.uk



Disclaimer: The copyright for all photographs, floorplans, graphics, written copy and images belongs to McEwan Fraser Legal and use by others or transfer to third parties is forbidden without our express consent in writing. Prospective purchasers are advised to have their interest noted through their solicitor as soon as possible in order that they may be informed in the event of an early closing date being set for the receipt of offers. These particulars do not form part of any offer and all statements and photographs contained herein are for illustrative purposes and are not guaranteed or warranted. Buyers must satisfy themselves for the accuracy and authenticity of the brochure and should always visit the property to satisfy themselves of the property's suitability and obtain in writing via their solicitor what's included with the property including any land. The dimensions provided may include, or exclude, recesses intrusions and fitted furniture. Any measurements provided are for guide purposes only and have been taken by electronic device at the widest point. Any reference to alterations to, or use of, any part of the property does not mean that any necessary planning, building regulations or other consent has been obtained. A buyer must find out by inspection or in other ways that all information is correct. None of the appliances/services stated or shown in this brochure have been tested by ourselves and none are warranted by our seller or MFL.







cription Professional photography LEE CRAIG DEMPSTER counts Photographer

aphy Layout graphics and design R ALLY CLARK Designer

