

8/41 Salamander Court

LEITH, EDINBURGH, EH6 7JN



Highly desirable apartment - Well located within the popular Leith area of Edinburgh





An excellent opportunity has arisen to acquire this highly desirable two-bedroom apartment, making for an ideal first-time-buyer or buy-to-let opportunity while being well located within the popular Leith area of Edinburgh. Viewing of this property is highly recommended.

LOUNGE/DINER/KITCHEN





Internally this accommodation is in excellent decorative order, while briefly comprising; entrance hallway with two storage cupboards, an open plan, dual aspect lounge/kitchen/diner which benefits from an integrated 4-ring gas hob, electric oven, extractor hood and under-unit lighting.







The spacious master bedroom has double built-in wardrobes, a Juliet balcony and a three-piece, partially tiled en-suite shower room. A further double bedroom has double built-in mirrored wardrobes and a double Juliet balcony. There is also a three-piece, partially tiled bathroom with an overhead shower.


THE MASTER BEDROOM







BEDROOM 2






THE BATHROOM



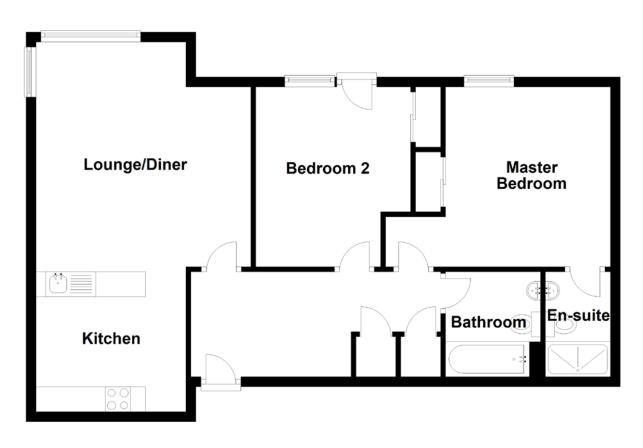
EXTERNALS





This property also benefits from; a secure door entry system, a lift, gas central heating, full double glazing, communal garden grounds surrounding the property, including bin and bike stores and more than adequate residential parking with visitors spaces available.

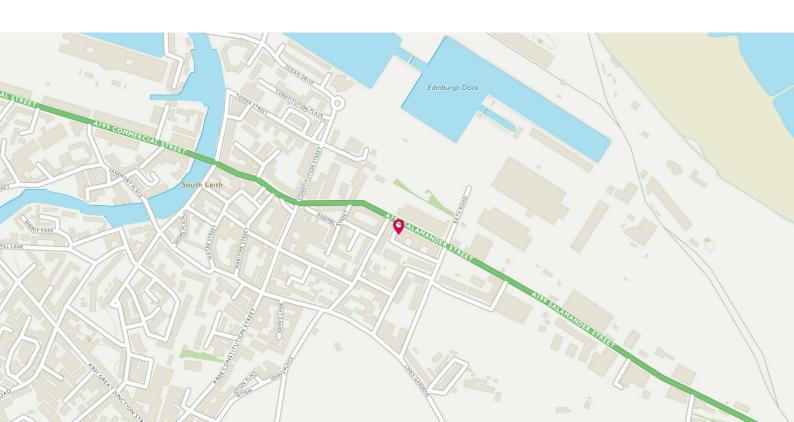
FLOOR PLAN, DIMENSIONS & MAP



Approximate Dimensions (Taken from the widest point)


Lounge/Diner 4.50m (14'9") x 4.30m (14'1") Kitchen 3.00m (9'10") x 2.80m (9'2") Master Bedroom 4.50m (14'9") x 3.50m (11'6") En-suite 2.10m (6'11") x 1.30m (4'3") Bedroom 2 3.60m (11'10") x 3.10m (10'2") Bathroom 2.10m (6'11") x 1.90m (6'3")

Gross internal floor area (m²): 72m² EPC Rating: C



THE LOCATION

Salamander Court is situated in the very heart of Leith and many would consider this area to be one of the city's best served suburban shopping centres. There is an exceptionally wide choice of shopping facilities here as well as a number of banks, building societies and a Post Office. A few minutes by bus takes you to Ocean Terminal where further shops, restaurants and cinema can be found.







Many would consider Leith to be an independent community, of course, and certainly, it is very much self-contained. There is an excellent choice of places to eat and drink, several places of entertainment and bright lively atmosphere.

The Shore, the area of Leith which is situated on either side of the Water of Leith as it approaches the sea, has become a particularly fashionable place.

From Leith, it is also a relatively simple matter to travel out to many parts of the city and beyond. Ferry Road gives very swift access to the west. Seafield Road leads out to the east. In both these directions, there are ultimately links with the City Bypass.

Not surprisingly, Leith has several surgeries, a choice of dentists, its own primary and secondary schools, the Academy being a community high school with access to adults during the day and evenings.









Tel. 0131 524 9797 www.mcewanfraserlegal.co.uk info@mcewanfraserlegal.co.uk







Text and description

JONNY CLIFFORD



Layout graphics and design
ALLY CLARK
Designer

Disclaimer: The copyright for all photographs, floorplans, graphics, written copy and images belongs to McEwan Fraser Legal and use by others or transfer to third parties is forbidden without our express consent in writing. Prospective purchasers are advised to have their interest noted through their solicitor as soon as possible in order that they may be informed in the event of an early closing date being set for the receipt of offers. These particulars do not form part of any offer and all statements and photographs contained herein are for illustrative purposes and are not guaranteed or warranted. Buyers must satisfy themselves for the accuracy and authenticity of the brochure and should always visit the property to satisfy themselves of the property's suitability and obtain in writing via their solicitor what's included with the property including any land. The dimensions provided may include, or exclude, recesses intrusions and fitted furniture. Any measurements provided are for guide purposes only and have been taken by electronic device at the widest point. Any reference to alterations to, or use of, any part of the property does not mean that any necessary planning, building regulations or other consent has been obtained. A buyer must find out by inspection or in other ways that all information is correct. None of the appliances/services stated or shown in this brochure have been tested by ourselves and none are warranted by our seller or MFL.