

6 Fountain Place

COWDENBEATH, FIFE, KY4 9QZ




DELIGHTFUL THREE BEDROOM HOME WITH EXCELLENT COMMUTER LINKS



info@mcewanfraserlegal.co.uk





McEwan Fraser Legal is delighted to present this three-bedroom house. The property is in truly walk-in condition.

The entrance to the property is through a double-glazed front door into the hallway which leads to the lounge. The spacious lounge is pleasantly located to the front with window leading out to the front garden. The breakfasting kitchen is a good size and offers a good range of stylish floor and wall-mounted units with integrated appliances and the back door leads to a fully enclosed garden that is both animal and child-friendly, also on this level is a handy WC. The second floor is reached by a staircase and gives access to the family bathroom with a white three-piece suite. There are three spacious good sized bedrooms on this level with views to the front. This completes the accommodation on offer.

The property further benefits from double glazing, gas central heating and parking. This is a mustsee to appreciate the accommodation on offer.














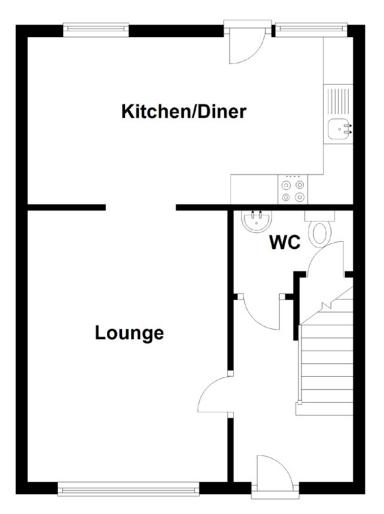


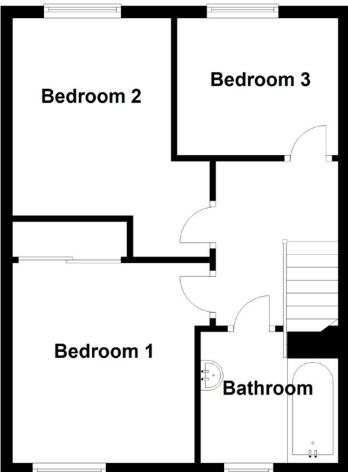












Approximate Dimensions

(Taken from the widest point)

Lounge 4.55m (14'11") x 3.35m (11')

Kitchen/Diner 5.45m (17'11") x 2.80m (9'2")

Bedroom 1 3.35m (11') x 2.00m (6'7")

Bedroom 2 4.00m (13'1") x 3.30m (10'10")

Bedroom 3 2.70m (8'10") x 2.30m (7'7")

Bathroom 2.30m (7'7") x 2.20m (7'3")

WC 2.00m (6'7") x 1.40m (4'7")

Gross internal floor area (m²): 80m²

EPC Rating: C

Extras (Included in the sale): Floor coverings, light

fittings, Belinda's and window dressings.

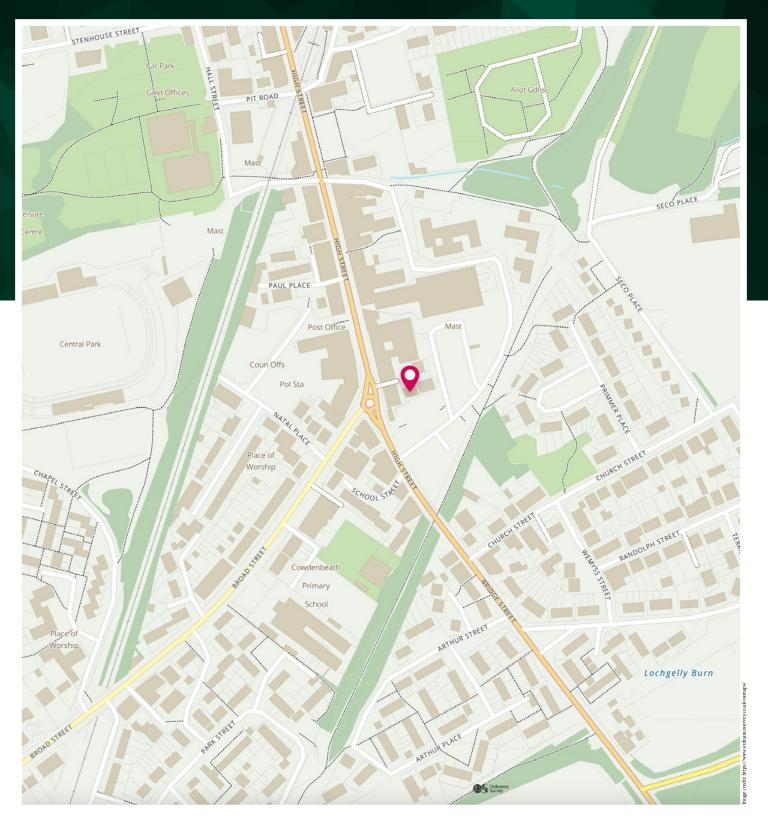






Cowdenbeath lies in south-western Fife, It is some 5 miles north-east of Dunfermline and 18 miles north of the capital, Edinburgh. Cowdenbeath has its own railway station situated just off the High Street, is on the Fife Circle Line with a half-hourly service to Edinburgh. The nearby Halbeath Park and Ride allows for onward travel to Edinburgh, Edinburgh Airport, and Glasgow.

There are three primary schools in the town and Cowdenbeath is also served by one secondary school, Beath High School, where Ian Rankin, the author of the Inspector Rebus novels attended. The town offers a medical practice, library, and post office along with a good variety of shops. Cowdenbeath Leisure Centre is located next to Central Park in the centre of the town and has a swimming pool, gym, indoor sports facilities and three all-weather pitches for tennis or football. There are a number of playing fields situated around the town. The western perimeter of Cowdenbeath merges into the neighbouring village of Hill of Beath, and is bound by the natural landscape of the gentle slopes of the hill itself, and by Loch Fitty. The northern boundary of Cowdenbeath is characterised by a rural landscape, which merges into the Lochore Meadows Country Park, a very picturesque area that provides leisure and recreational outdoor amenities.





Solicitors & Estate Agents

Tel. 01383 660 570 www.mcewanfraserlegal.co.uk info@mcewanfraserlegal.co.uk







Text and description JAY STEIN Area Sales Manager



Professional photography
LEIGH ROLLO
Photographer



Layout graphics and design **ALAN SUTHERLAND** Designer

Disclaimer: The copyright for all photographs, floorplans, graphics, written copy and images belongs to McEwan Fraser Legal and use by others or transfer to third parties is forbidden without our express consent in writing. Prospective purchasers are advised to have their interest noted through their solicitor as soon as possible in order that they may be informed in the event of an early closing date being set for the receipt of offers. These particulars do not form part of any offer and all statements and photographs contained herein are for illustrative purposes and are not guaranteed or warranted. Buyers must satisfy themselves for the accuracy and authenticity of the brochure and should always visit the property to satisfy themselves of the property's suitability and obtain in writing via their solicitor what's included with the property including any land. The dimensions provided may include, or exclude, recesses intrusions and fitted furniture. Any measurements provided are for guide purposes only and have been taken by electronic device at the widest point. Any reference to alterations to, or use of, any part of the property does not mean that any necessary planning, building regulations or other consent has been obtained. A buyer must find out by inspection or in other ways that all information is correct. None of the appliances/services stated or shown in this brochure have been tested by ourselves and none are warranted by our seller or MFL.